# **Ramelius Resources Limited**

**Peter Ruzicka** Executive General Manager - Exploration



ASX:RMS

# **Exploration Update**

# **Explorers**Conference

FEBRUARY 2023

#### **Forward Looking Statements**

This presentation contains certain forward looking statements with respect to Ramelius Resources Ltd's (Ramelius) financial condition, results of operations, production targets and other matters that are subject to various risks and uncertainties. Actual results, performance or achievements could be significantly different from those expressed in or implied by those forward looking statements. Such forward looking statements are not guarantees of future performance and involve known and unknown risks, uncertainties and other factors that are beyond the control of Ramelius that may cause actual results to differ materially from those expressed in the forward looking statements contained herein. Ramelius gives no warranties in relation to the information and statements within this presentation.

#### **Competent Persons Statement**

The Information in this report that relates to Exploration Results, Mineral Resources and Ore Reserves is based on information compiled by Peter Ruzicka (Exploration Results), Jake Ball (Mineral Resources) and Paul Hucker (Ore Reserves), who are Competent Persons and Members of The Australasian Institute of Mining and Metallurgy. Peter Ruzicka, Jake Ball and Paul Hucker are employees of the Company and have sufficient experience that is relevant to the style of mineralisation and type of deposit under consideration and to the activity being undertaken to qualify as a Competent Person as defined in the 2012 Edition of the "Australasian Code for Reporting of Exploration Results, Mineral Resources and Ore Reserves". Peter Ruzicka, Jake Ball and Paul Hucker consent to the inclusion in this report of the matters based on their information in the form and context in which it appears.

The Company confirms that it is not aware of any new information or data that materially affects the information included in this presentation and that all material assumptions and technical parameters underpinning the estimates continue to apply and have not materially changed.



### **RAMELIUS OVERVIEW**



Mineral Resources\* – 130Mt at 1.5g/t Au (6.2Moz)

Mineral Reserves\* – 18Mt at 1.8g/t Au (1.1Moz)



**Exploration Focus:** 

Sustaining our existing operating hubs

Developing and growing the Rebecca Project – a new hub



**Ramelius Growth: Acquisition and Exploration** 





## **MT MAGNET**

296

VII



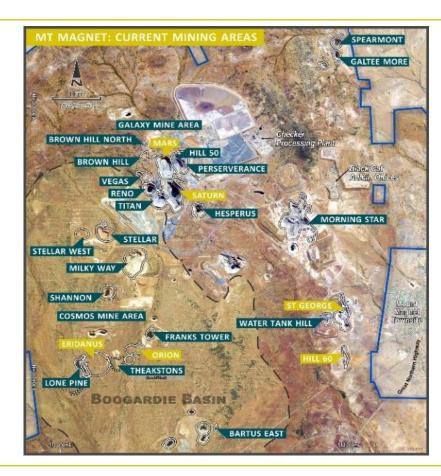


Production – 6.82Moz over 88 years to December 2022



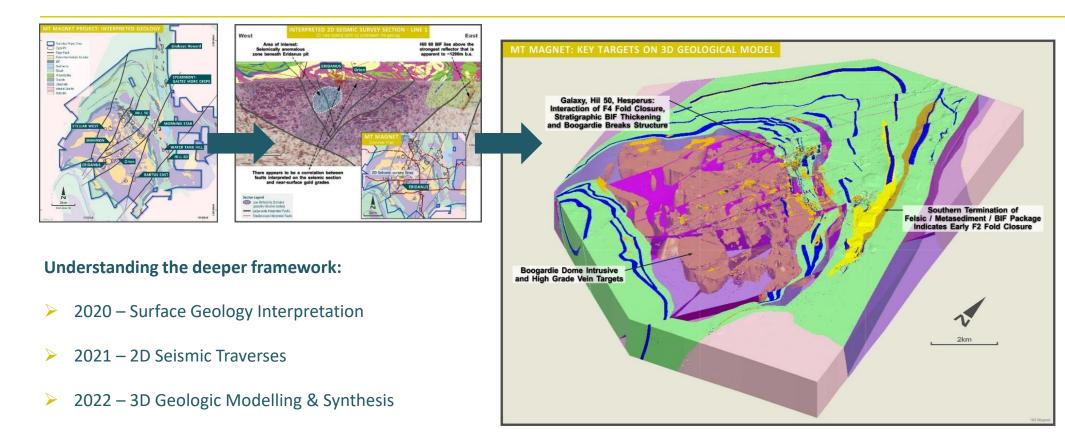
Ċ

Near surface environment largely tested – next generation of targets at depth





### **MT MAGNET - TOWARDS DEEPER TARGETING**

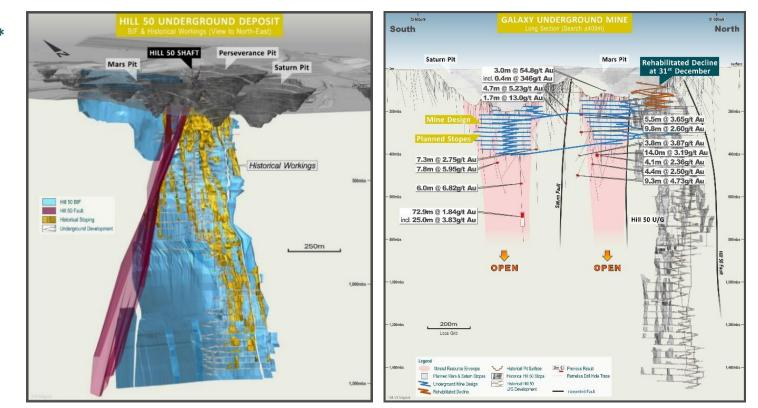




### **MT MAGNET - GALAXY / HILL 50**

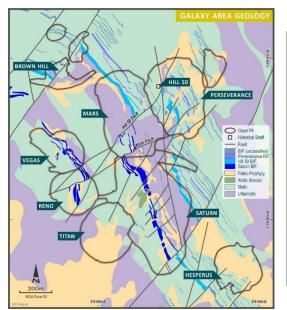
- Hill 50 Deeps Mineral Resource\*

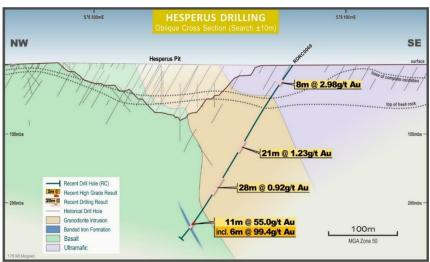
   1.9Mt at 6.0g/t Au (360koz)
   with previous production of
   >2Moz to 1.5km depth
- Galaxy UG Mineral Resource\*
   7.7Mt at 2.1g/t Au (510koz)
- Discrete BIF hosted high grade shoots remain open at depth





- Mineralisation at Galaxy/Hill 50
   controlled by interaction of NE
   trending Boogardie Breaks
   structures with BIF stratigraphy
- Same structures now identified at Hesperus by detailed structural logging of granodiorite
- Underlying BIF now a target for HG mineralisation

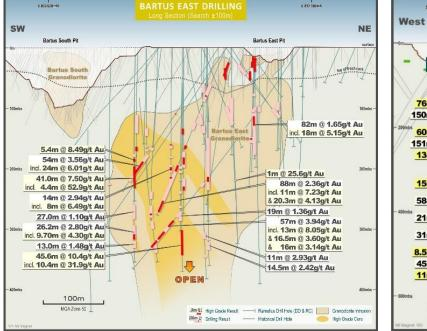


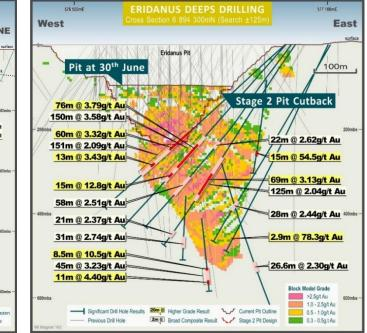




### **MT MAGNET - GRANODIORITE HOSTED DEPOSITS**

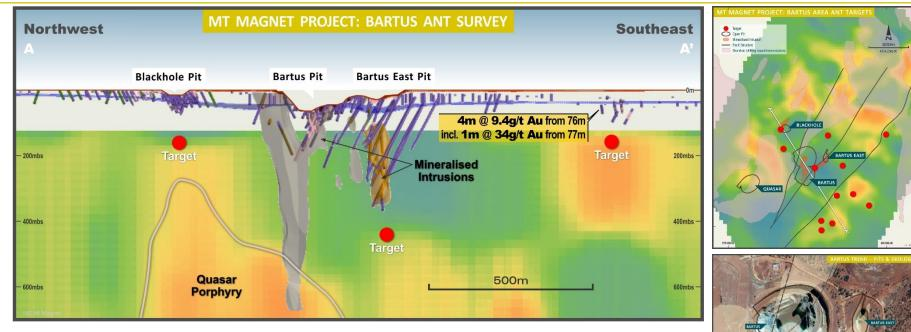
- Eridanus a 1Moz discovery, now in production
- Bartus East a recent discovery,
   Mineral Resource\* of 4.2Mt at
   1.7g/t Au (230koz), including high
   grade zone still open at depth
- Now targeting other blind intrusives within the Boogardie
   Dome







### **MT MAGNET - BARTUS TREND AND DEEPER TARGETS**



#### **Recent 3D ANT Passive Seismic Survey**

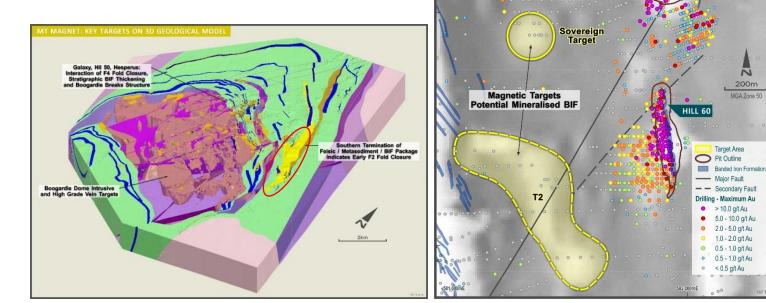
- Reflectance contrast highlights blind mineralised intrusions
- Potential Bartus or Eridanus analogues at depth





### **MT MAGNET - SOVEREIGN**

- Prospective eastern BIF fold closure domain highly endowed area
- Magnetic high targets representing deeper, structurally isolated, BIF targets
- The right target in the right setting!



**MT MAGNET - SOVEREIGN** 

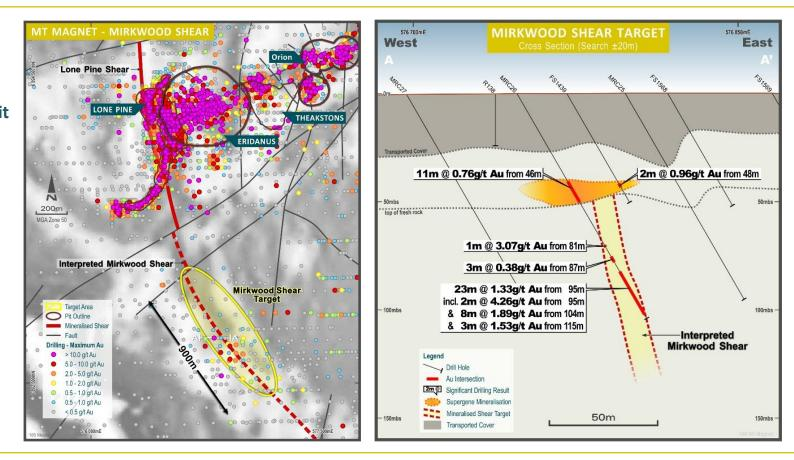
WATER TANK HILI

ST GEORGE



### **MT MAGNET - MIRKWOOD SHEAR**

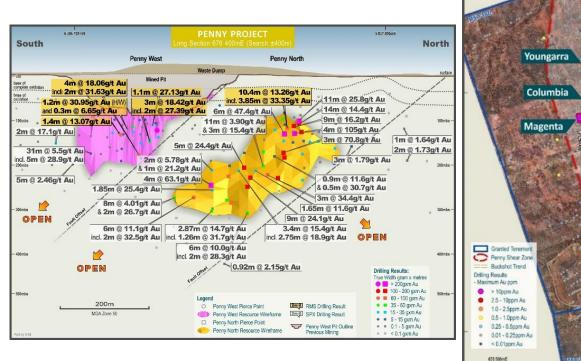
- High grade shear hosted
   laminated vein target style
   similar to Shannon deposit
- Gold anomalism identified
   by previous drilling along
   interpreted structure





### **PENNY - ONE OF AUSTRALIA'S HIGHEST GRADE GOLD MINES**

- Mineral Resource\*
  - 530,000t at 17.2g/t Au (290koz)
- **Ore Reserve\*** 
  - 490,000t at 15g/t Au (230koz)
- **Prospective local structure (Penny** Shear Zone) with other prospects / geochemical anomalies along strike
- **Discrete lode targets 200m** >strike, limited dip & down-plunge extent – plenty of space along the







ENNY PROJEC

**Golden Hinde** 

Buckshot

**Buckshot South** 

Penny Far North

Penny West Pit

Penny North

Bu

### REBECCA

a.I.I.I

### **REBECCA - A NEW HUB IN THE MAKING**



Mineral Resource\* – 31Mt at 1.2g/t Au (1.2Moz)

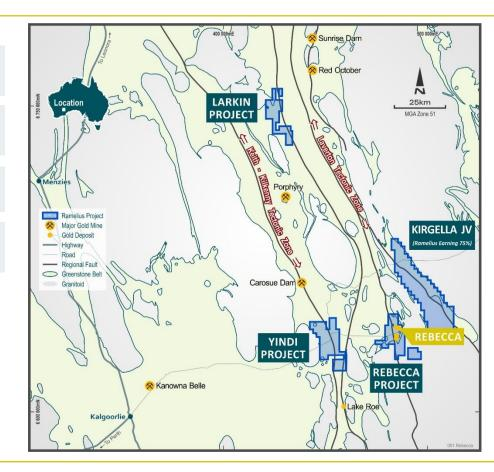


Ċ

Pre-Feasibility Study – June 2023

Prospective regional structure

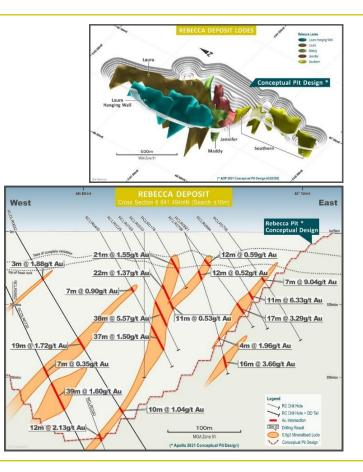
Exploration & growth opportunities

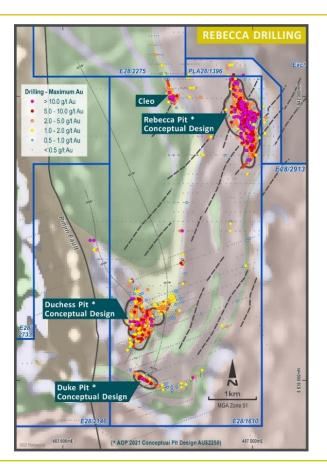




### **REBECCA - MINE GEOLOGY**

- 3 x Resource areas (Rebecca, Duchess & Duke), fourth advanced prospect at Cleo
- Typically granodiorite hosted, with multiple stacked lodes
- Higher gold grades associated with dip steepening, local parasitic fold closures and discrete footwall lode areas

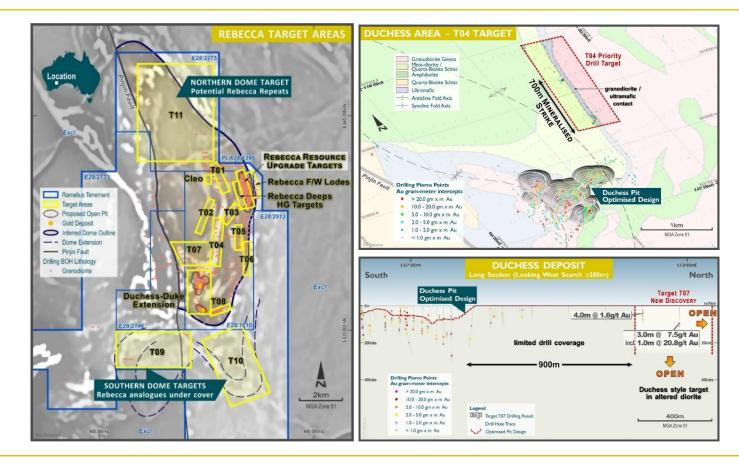






### **REBECCA - EXPLORATION TARGETS**

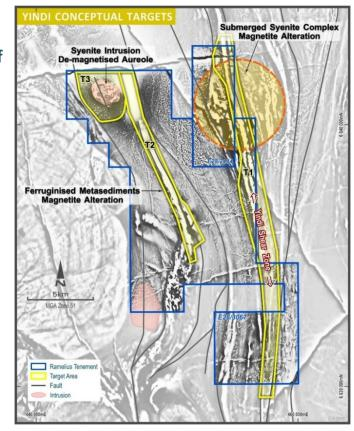
- Multiple targets utilising existing deposit models – sheared, deformed granodiorite-ultramafic contacts, regional or local parasitic fold closures
- T04 & T07 targets along east and western fold limbs from Duchess

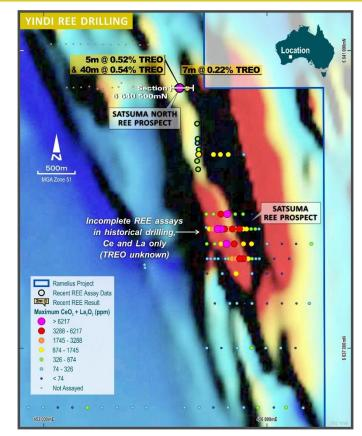




### **REBECCA REGIONAL - YINDI**

- Yindi tenement package 20km west of Rebecca along the regional Keith-Kilkenny structural corridor
- Gold targets situated along two shear trends showing magnetite alteration associated with syenite intrusions
- Rare Earths target associated with alkali granitoids and quartz syenite





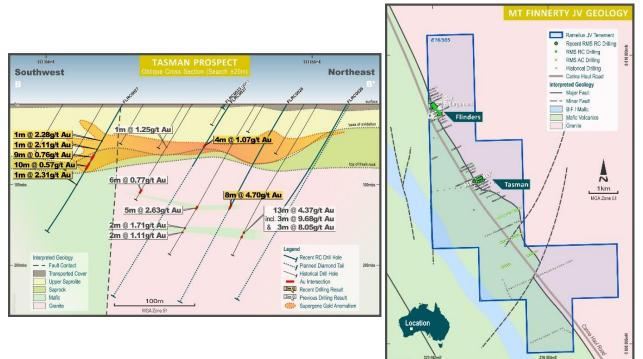


## **OTHER REGIONAL TARGETS**

NI IN AN

### EDNA MAY REGIONAL - MT FINNERTY JV (RMS 75%, WSR 25%)

- Tenement located 200km NE of Edna May
- Strike extensive zone of anomalism along a granite-greenstone contact, with cross-cutting mafic intrusives
- High Grade Target potential analogies with extensional high grade veins at Mt Dimer (historic production of 600kt at 6.4g/t Au for 125koz), Mt Palmer (310kt at 15.9g/t Au for 158koz) and Radio Hill (57kt at 38.5g/t Au for 71koz), all associated with deformation along and adjacent to granite-greenstone contacts in the Southern Cross region





### **THANK YOU**

Ramelius Resources Limited ASX Code: RMS

Level 1, 130 Royal Street East Perth WA 6004

Authorised for release to the ASX by the Managing Director. For further information contact:

#### Investor enquiries:

Mark Zeptner Managing Director Ramelius Resources Ltd Ph: +61 8 9202 1127 Tim Manners Chief Financial Officer Ramelius Resources Ltd Ph: +61 8 9202 1127 Media enquiries:

Luke Forrestal Director GRA Partners Ph: +61 411 479 144



# THANK YOU

2965

VIN

### **APPENDIX 1 - CORPORATE SUMMARY**

Corporate Structure			Gold Guidance						
Market Cap <sup>1</sup>	A\$777M @ A\$0.89 p	per share	FY22 Production <sup>3</sup>	258,625oz @ AISC A\$1,523/oz					
Cash & Gold <sup>2</sup>	A\$154M		FY23 Guidance <sup>4</sup>	240,000 – 280,000oz @ AISC of A\$1,750 – 1,950/oz					
Debt <sup>2</sup>	Nil (Undrawn A\$100	)M facility)	Mineral Resources <sup>5</sup>	6.2Moz at 30 June 2022					
Major Shar	eholders		Ore Reserves <sup>5</sup>	1.1Moz at 30 June 2022					
			Board		Management				
Other, 37.4% 62.6% North America, 23.3%		Bob Vassie	Non - Executive Chair	Duncan Coutts	Chief Operating Officer				
		North America, 23.3%	Mark Zeptner	Managing Director	Tim Manners	Chief Financial Officer			
		UK, 8.7% Other, 5.2%	David Southam	Non - Executive Director	Peter Ruzicka	EGM Exploration			
			Natalia Streltsova	Non - Executive Director	Liz Jones	GM - Mt Magnet			
Broker Coverage			Fiona Murdoch	Non - Executive Director	Paul Marlow	Mine Manager – Penny			
eurøz hartle	YS RBC Capital	ORD MINNETT	Colin Moorhead	Non - Executive Director	Tim Dingle	Mine Manager – Marda			
Memorgar		Macquarie Morgan Stanley Cg/Canaccord Genuity Capital Markets	Richard Jones	Company Secretary & EGM – Legal / HR / Risk /	Greg Rawlinson	GM – Edna May			
ShawandParti	ners		Nicitard Jolles	Sustainability	Hugh Trivett	Mine Manager – Tampia			

<sup>1</sup>As at 10 February 2023 **RAMELIUS** <sup>2</sup> As at 31 December 2022 <sup>3</sup>See RMS ASX Release "June 2022 Quarterly Activities Report", 28 July 2022 RESOURCES

<sup>4</sup>See RMS ASX Release "December 2022 Quarterly Activities Report", 25 January 2023 <sup>5</sup> See RMS ASX Release "Resources and Reserves Statement 2022", 13 September 2022

### **APPENDIX 2 - 2022 MINERAL RESOURCE STATEMENT**

MINERAL RESOURCES AS AT 30 JUNE 2022 - INCLUSIVE OF RESERVES													
Project	Deposit Measured			Indicated			Inferred			Total Resource			
		t	q/t	oz	t	q/t	oz	t	q/t	oz	t	q/t	oz
	Morning Star				4,900,000	1.9	300,000	4,300,000	1.5	210,000	9,200,000	1.7	510,000
	Bartus Group	49,000	2.2	4,000	110,000	2.1	8,000	240,000	1.6	12,000	400,000	1.9	24,000
	Boomer				1,200,000	1.8	68,000	790,000	1.0	26,000	2,000,000	1.5	94,000
	Britann ia Well				180,000	2.0	12,000	-			180,000	2.1	12,000
	Brown Hill				1,100,000	1.6	59,000	490,000	1.2	19,000	1,600,000	1.5	78,000
	Bullocks				200,000	3.3	21,000	40,000	2.5	3,000	240,000	3.1	24,000
	Eastern Jaspilite	150,000	2.2	10,000	120,000	2.8	11,000	130,000	2.5	11,000	400,000	2.5	32,000
	Edipse				170,000	2.2	12,000	41,000	2.1	3,000	210,000	2.2	15,000
	Eridanus	500,000	1.3	21,000	14,000,000	1.3	580,000	4,500,000	1.1	160,000	19,000,000	1.2	760,000
	Franks Tower				2,000,000	1.5	97,000	480,000	1.5	23,000	2,400,000	1.5	120,000
Mt Magnet	Golden Stream				150,000	2.9	14,000	67,000	1.2	2,700	220,000	2.4	17,000
	Golden Treasure				780,000	1.1	28,000	880,000	1.0	28,000	1,700,000	1.0	56,000
	Miky Way				820,000	1.1	29,000	1,600,000	1.1	57,000	2,400,000	1.1	86,000
	Orion				1,900,000	1.7	100,000	240,000	2.8	21,000	2,200,000	1.8	120,000
	Spearmont-Gatee							580,000	2.6	48,000	580,000	2.6	48,000
	Welcome - Baxter	220,000	1.6	11,000	280,000	1.6	15,000	200,000	1.8	11,000	700,000	1.7	37,000
	OP deposits	920,000	1.5	46,000	28,000,000	1.5	1,400,000	15,000,000	1.3	630,000	44,000,000	1.4	2,000,000
	Galaxy UG				6,700,000	2.1	440,000	970,000	2.2	68,000	7,700,000	2.1	510,000
	Hill 50 Deeps	560,000	7.6	140,000	580,000	5.0	92,000	720,000	5.5	130,000	1,900,000	6.0	360,000
	Hill 60	120,000	4.5	17,000	38,000	4.1	5,000				160,000	4.4	22,000
	St George	460,000	4.1	60,000	98,000	4.5	14,000	110,000	3.3	12,000	670,000	4.0	86,000
	Shannon	65,000	8.5	18,000	140,000	4.4	20,000	14,000	4.9	2,200	220,000	5.7	40,000
	UG deposits	1,200,000	6.0	230,000	7,500,000	2.4	580,000	1,800,000	3.6	210,000	11,000,000	3.0	1,000,000
	ROM & LG stocks	6,300,000	0.6	120,000							6,300,000	0.6	120,000
	Total Mt Magnet	8,400,000	1.5	400,000	36,000,000	1.7	1,900,000	16,000,000	1.6	840,000	60,000,000	1.6	3,200,000
	Rebecca				18,000,000	1.4	790,000	3,100,000	1.1	110,000	21,000,000	1.3	890,000
Rebecca	Duchess				6,100,000	0.9	180,000	2,100,000	0.9	63,000	8,300,000	0.9	250,000
11000000	Duke				1,600,000	1.1	57,000	450,000	1.3	19,000	2,100,000	1.1	76,000
	Total Rebecca				26,000,000	1.2	1,000,000	5,700,000	1.0	190,000	31,000,000	1.2	1,200,000
	Edna May	700,000	1.6	36,000	23,000,000	1.0	690,000	7,000,000	0.9	210,000	30,000,000	1.0	940,000
Edna May	Edna May UG	140,000	5.2	23,000	110,000	4.9	17,000	39,000	5.3	6,600	280,000	5.1	47,000
	ROM & LG stocks	44,000	0.5	760							44,000	0.5	760
	Total Edna May	880,000	2.1	60,000	23,000,000	1.0	710,000	7,000,000	1.0	220,000	31,000,000	1.0	990,000
Vivien	Vivien OP				330,000	3.5	38,000				330,000	3.5	38,000
	Vivien UG	57,000	6.3	12,000	66,000	4.4	9,500	11,000	4.3	1,500	130,000	5.2	22,000
Symes	Symes Find				570,000	1.9	35,000	39,000	1.2	1,500	610,000	1.9	37,000
	Golden Orb				86,000	2.5	6,900	140,000	2.0	8,800	360,000	2.4	27,000
Marda	Die Hardy				1,500,000	1.5	72,000	550,000	1.3	23,000	2,000,000	1.5	95,000
	ROM & LG stocks	490,000	1.4	22,000							490,000	1.4	22,000
	Total Marda	620,000	1.7	33,000	1,600,000	1.6	79,000	690,000	1.4	32,000	2,900,000	1.6	140,000
	Tampia OP	1,100,000	1.8	63,000	3,400,000	1.7	180,000				4,500,000	1.7	250,000
Tampia	ROM & LG stocks	900,000	1.3	37,000							900,000	1.3	37,000
	Total Tampia	2,000,000	1.5	100,000	3,400,000	1.7	180,000				5,400,000	1.6	280,000
Pen ny North, West & Columbia				420,000	19.0	260,000	110,000	10.0	35,000	530,000	17.2	290,000	
Total Resource 12,000,000 1.6 610,000				90,000,000	1.5	4,300,000	30,000,000	1.4	1,300,000	130,000,000	1.5	6,200,000	

For detailed information relating to Mineral Resources see ASX Releases (RMS) "Resources and Reserves Statement 2022", 13 September 2022.

The Company confirms that it is not aware of any new information or data that materially affects the information included in this presentation and that all material assumptions and technical parameters underpinning the estimates continue to apply and have not materially changed.



RIU EXPLORERS CONFERENCE • FEBRUARY 2023 24

Figures rounded to 2 significant figures. Rounding errors may occur

### **APPENDIX 3 - 2022 ORE RESERVE STATEMENT**

ORE RESERVE STATEMENT AS AT 30 JUNE 2022										
	Mine	Proven			Probable			Total Reserve		
		t	g/t	ΟZ	t	g/t	ΟZ	t	g/t	OZ
	Boomer				130,000	2.7	11,000	130,000	2.7	11,000
	Brown Hill				620,000	1.6	31,000	620,000	1.6	31,000
	Eridanus				2,700,000	1.3	110,000	2,700,000	1.3	110,000
	Golden Stream				91,000	2.9	8,500	91,000	2.9	8,500
Mt Magnet	Morning Star				1,100,000	1.9	68,000	1,100,000	1.9	68,000
	Total Open Pit				4,600,000	1.5	230,000	4,600,000	1.5	230,000
	Hill 60				400,000	3.2	41,000	400,000	3.2	41,000
	Shannon				47,000	6.6	10,000	47,000	6.6	10,000
	Galaxy				2,400,000	2.6	200,000	2,400,000	2.6	200,000
	Total Underground				2,800,000	2.7	250,000	2,800,000	2.7	250,000
	ROM & LG stocks	6,300,000	0.6	120,000				6,300,000	0.6	120,000
	Mt Magnet Total	6,300,000	0.6	120,000	7,400,000	2.0	480,000	14,000,000	1.4	600,000
	Edna May UG				220,000	3.2	23,000	220,000	3.2	23,000
	ROM & LG stocks	15,000	0.9	460				15,000	0.9	460
	Edna May Total	15,000	0.9	460	220,000	3.2	23,000	230,000	3.1	23,000
Vivien	Vivien UG				110,000	4.0	15,000	110,000	4.0	15,000
	Golden Orb				66,000	2.4	5,000	66,000	2.4	5,000
	Die Hardy				790,000	1.5	38,000	790,000	1.5	38,000
	ROM & LG stocks	490,000	1.4	22,000				490,000	1.4	22,000
	Total Marda	490,000	1.4	22,000	860,000	1.6	43,000	1,300,000	1.5	65,000
Tampia	Tampia				1,300,000	2.1	88,000	1,300,000	2.1	88,000
	ROM & LG stocks	590,000	1.6	30,000				590,000	1.6	30,000
	Total Tampia	590,000	1.6	30,000	1,300,000	2.1	88,000	1,900,000	1.9	120,000
Penny	Penny North				490,000	15.0	230,000	490,000	15	230,000
Т	otal Reserve	7,400,000	0.7	180,000	10,000,000	2.6	880,000	18,000,000	1.8	1,100,000

For detailed information relating to Ore Reserves see ASX Releases (RMS) "Resources and Reserves Statement 2022", 13 September 2022.

The Company confirms that it is not aware of any new information or data that materially affects the information included in this presentation and that all material assumptions and technical parameters underpinning the estimates continue to apply and have not materially changed.



